FLIPCHART

Positive health, dignity and prevention for women and their babies

A treatment literacy guide for pregnant women and mothers living with HIV












Module 1: Human rights in healthcare settings

Knowing your rights

You have the right to...



Access to justice and redress

Be free from all forms of violence

Module 1: Human rights in healthcare settings

Young pregnant women's rights

Find out if you have the right to ...



Choose a friend or relative to be your treatment supporter

2

consent to your own treatment and the treatment of your baby



Module 2: Staying engaged in healthcare during pregnancy and after delivery

Take control of your own care

Attend the clinic during pregnancy and after your baby is born

3

Be active in your healthcare



Module 2: Staying engaged in healthcare during pregnancy and after delivery

4

PREPARE

To make the most of your time with your healthcare team, PREPARE





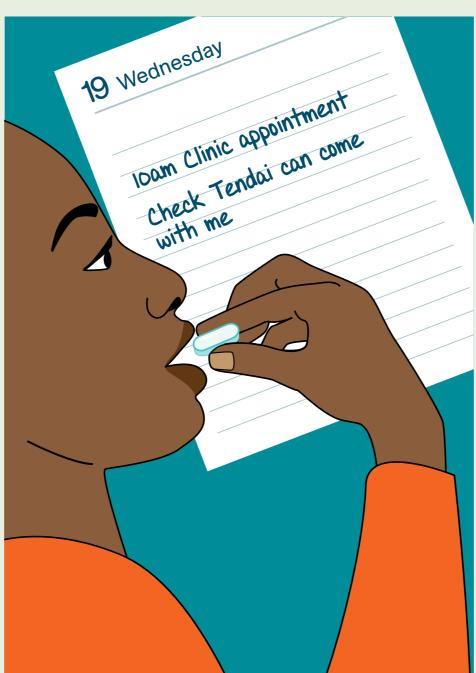
Reasons to tell people your HIV status

You can control how somebody is first told rather than them discovering from someone else

5



You can take your medicines without hiding them and be supported to adhere to treatment about ...



safer sex



You can talk to your partner

going for an HIV test supporting each other

Disclosing your HIV status



• Plan what to say and how to say it **Be prepared**

- Have information on HIV
- Have names of healthcare professionals or friends who your partner or family member can talk to

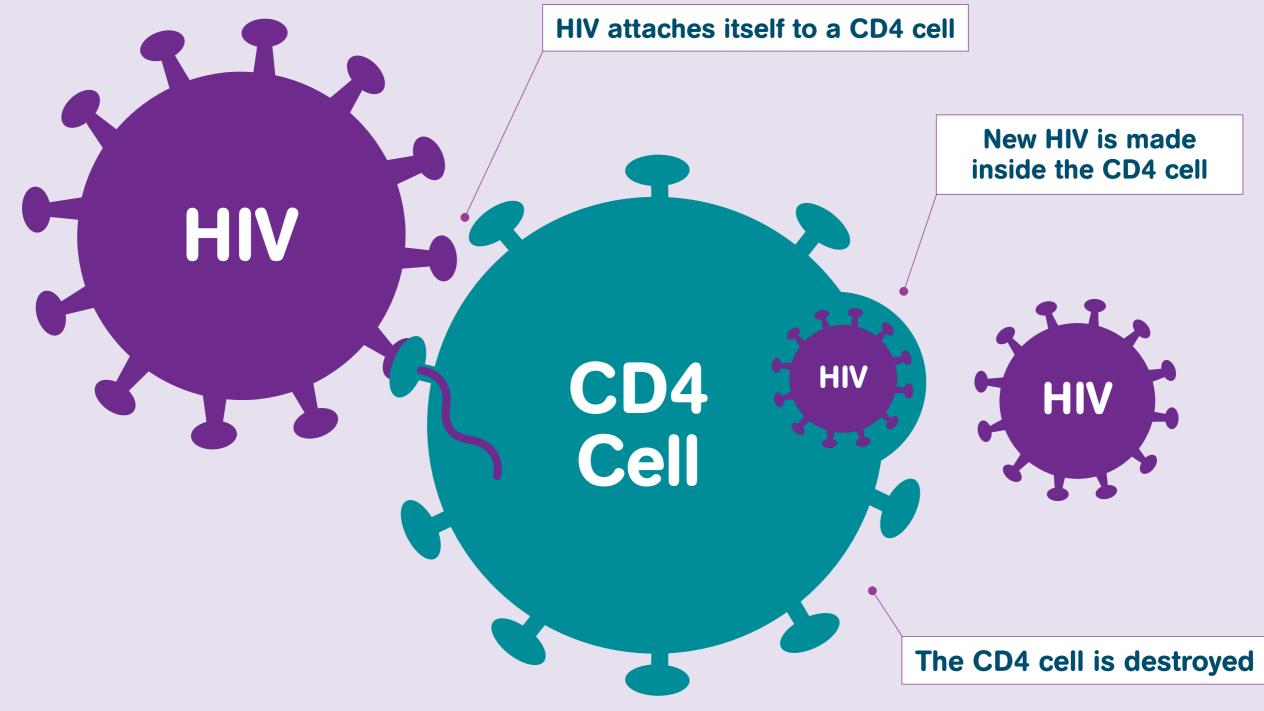
Be safe

6

- Choose the right time and place
- Maybe have a friend nearby to help
- Take extra care if your partner has a history of violence
- If you have children, plan for their safety



HIV is a virus that attacks the CD4 cells in your immune system



Understanding viral load and CD4 count

Viral load

8



Viral load is the amount of HIV in your blood. A viral load test measures how well your treatment is working.

CD4 count




CD4 count is the number of CD4 cells in your blood. A CD4 test measures how well your immune system is working.

The lower the number, the healthier you are and the less chance there is that you can pass HIV on to your baby or partner(s).



The higher the number, the stronger your immune system.






Module 4: Understanding HIV

How HIV can be transmitted

Unprotected sexual contact (vaginal or anal) with someone who has HIV (and does not have an undetectable viral load)

9

Mother to baby during pregnancy, delivery and breastfeeding



Used needles or syringes



Contaminated blood products



Module 5: Importance of sexual and reproductive health and rights

How to protect you and your partner during sex

Talk to your partner about HIV and STIs

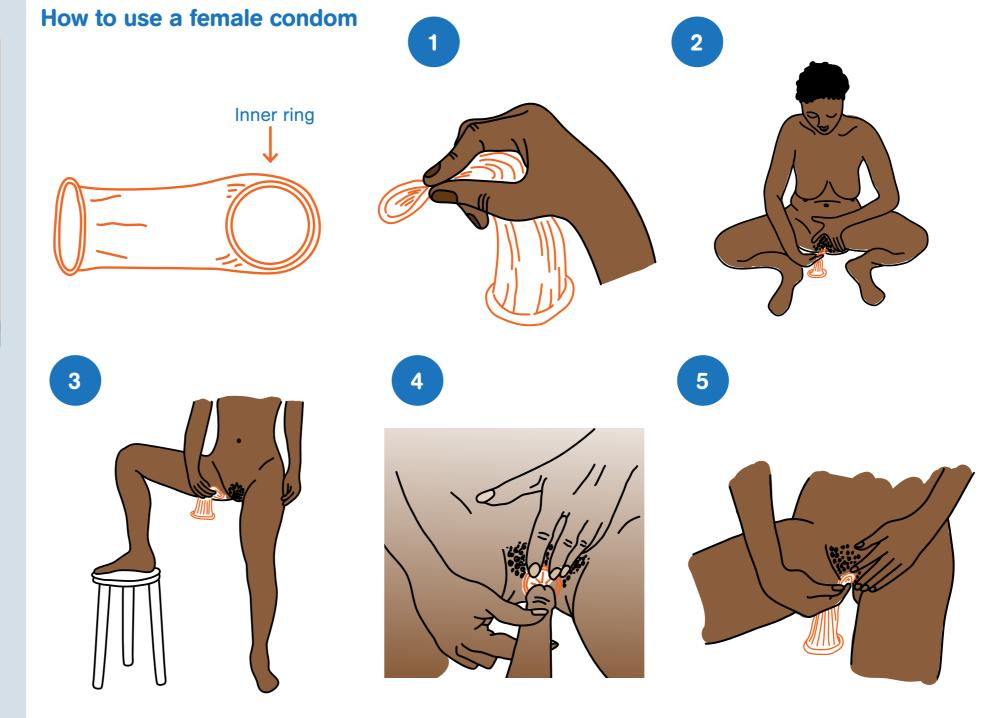
10



Always take your ARVs on time



Use a male or female condom



Module 5: Importance of sexual and reproductive health and rights

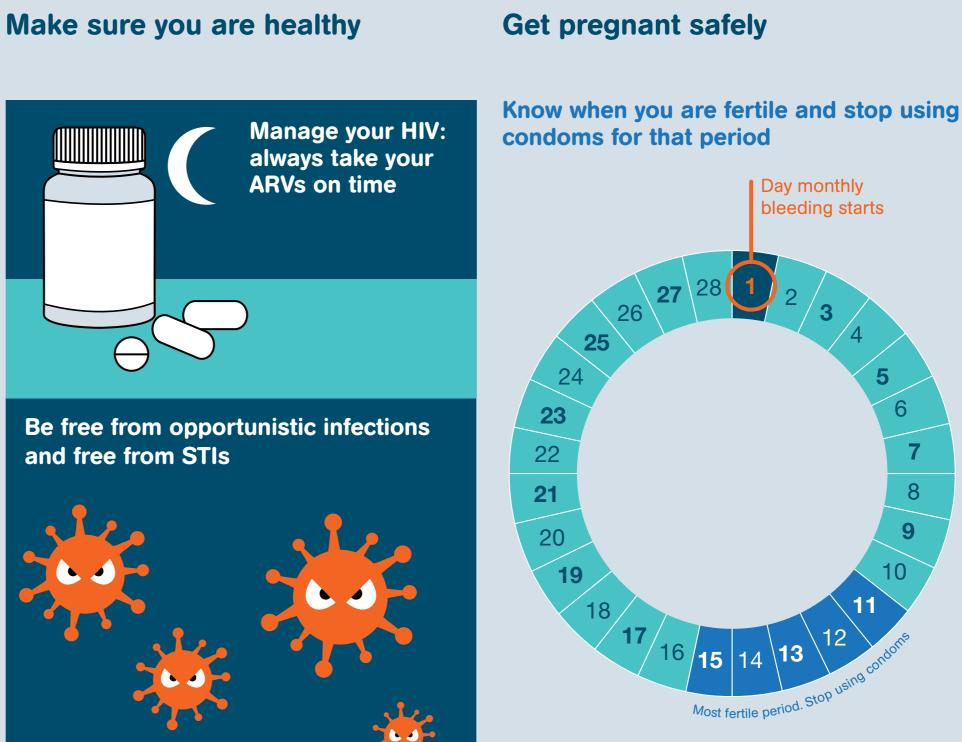
What to do if you want another baby

Ask your healthcare team for advice and support

11

Talk to your partner and family







Module 6: HIV transmission during and after pregnancy

Managing your HIV

Managing your HIV during and after pregnancy is good for you and your baby

Undetectable viral load

12

Viral load is 'undetectable' when it is under 40–75 copies in a sample of your blood

Healthy CD4 count



Free from opportunistic infections such as TB and thrush

A healthy CD4 count is when it is in the range of 500–1,200 cells/ mm³ in a sample of your blood

Module 6: HIV transmission during and after pregnancy

During pregnancy

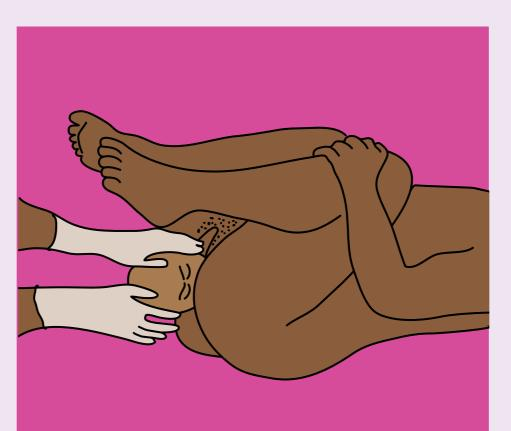
13



- An infection in your uterus
- A high viral load
- Malnutrition

During labour and delivery

During breastfeeding



- Broken membranes (prolonged labour)
- A sore or tear in your vagina or cervix
- Rubbing as your baby passes through your vaginal canal



How HIV can be transmitted from mother to child



Mixed feeding (in the first 6 months)

• Sores in your baby's mouth

Cracked or broken nipples

Module 7: HIV treatment for pregnant and breastfeeding women

Antiretroviral treatment (ART)

14

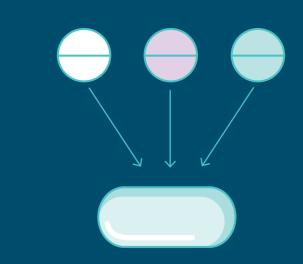
The World Health Organization recommends that all pregnant and breastfeeding women living with HIV begin antiretroviral treatment and continue it for life



You need to take a combination of 3 ARVs

The combination is usually 2 different 'nukes' and 1 'non-nuke'

Sometimes the 3 are made into 1 pill. For example, Atripla contains efavirenz (EFV), ematricitabine (FTC) and tenofovir (TDF)





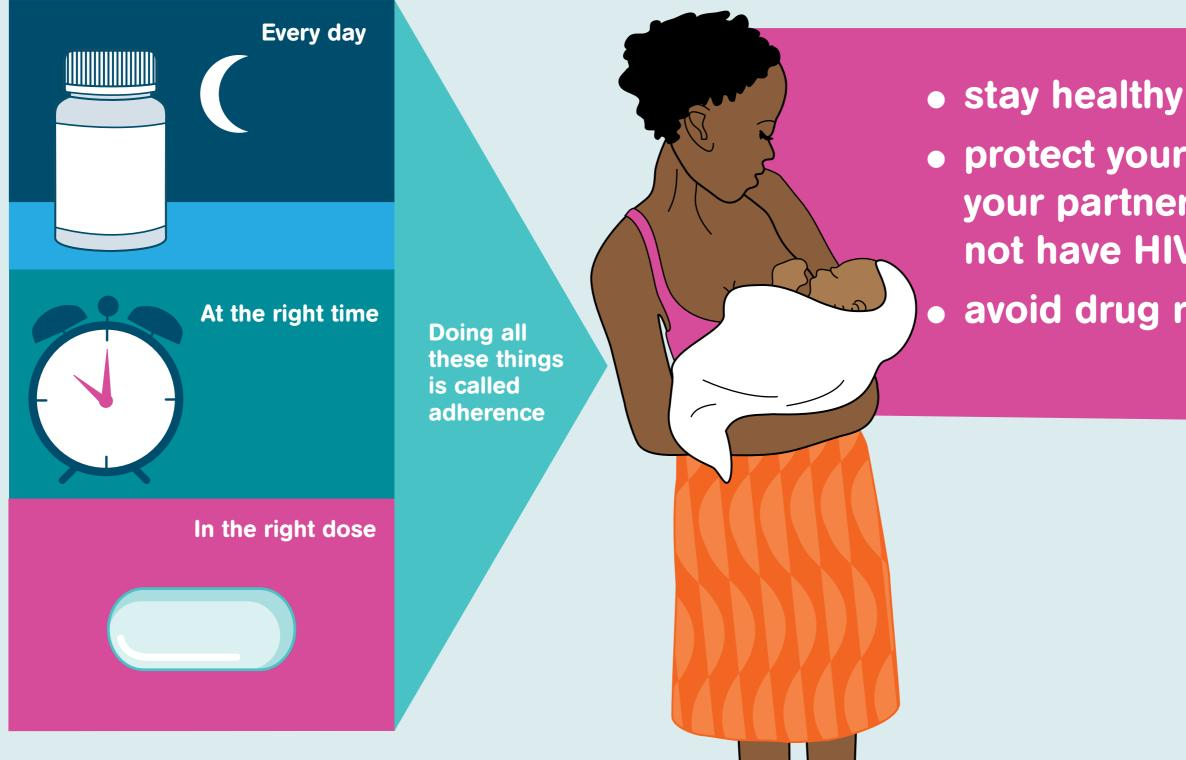
Module 7: HIV treatment for pregnant and breastfeeding women

Adherence to ARVs

Always take your ARVs

15

Adherence will help you ...



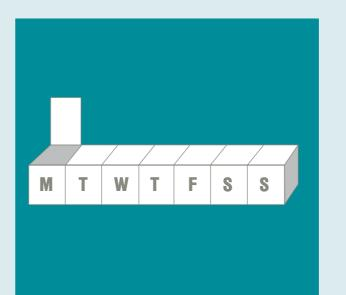
protect your baby and your partner, if they do not have HIV • avoid drug resistance

Module 7: HIV treatment for pregnant and breastfeeding women

Adherence tips

16





Use a pillbox




Ask someone to remind you



Set a reminder on your phone or an online calendar





Keep ARVs in your bag and take extra with you when you go away



Module 8: Antenatal and postnatal care

17

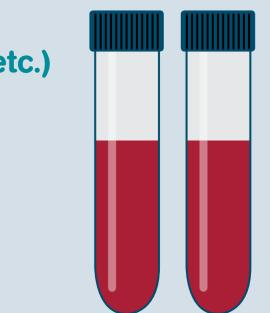
Antenatal care and HIV monitoring

- Monitoring how the baby is developing (e.g. listening for heartbeat, feeling for movement etc.)
- **Checking for high risk conditions** (e.g. diabetes, high blood pressure etc.)
- **Detecting pregnancy complications** (e.g. anaemia, eclampsia)



- Interventions to prevent health problems (e.g. immunisations, anti-malarial treatment)
- HIV monitoring and treatment (including, blood count, STI testing, liver and kidney function)
- Treatment for health conditions
- Information and counselling
- **Birth planning**

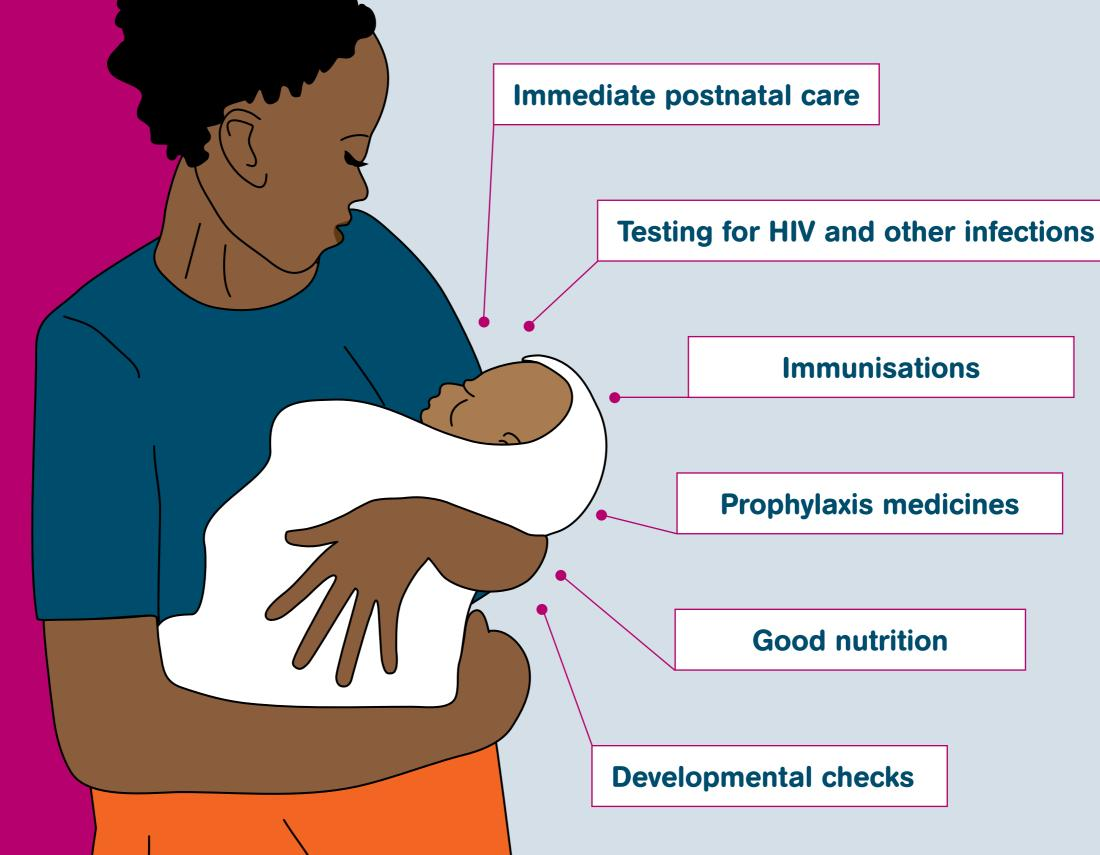




Module 8: Antenatal and postnatal care

18

Monitoring your baby's health





Module 9: Recognising, understanding and reporting side effects

Side effects of ARVs

19

Short term

Most side effects are not serious and go away after a few weeks

you for a long time



Some side effects are not serious but can affect

Some side-effects can be serious but they are rare.

Module 9: Recognising, understanding and reporting side effects


What to do if you have side effects

Visit or contact your clinic as soon as possible

20

Work with your healthcare team to monitor and manage side effects

team first

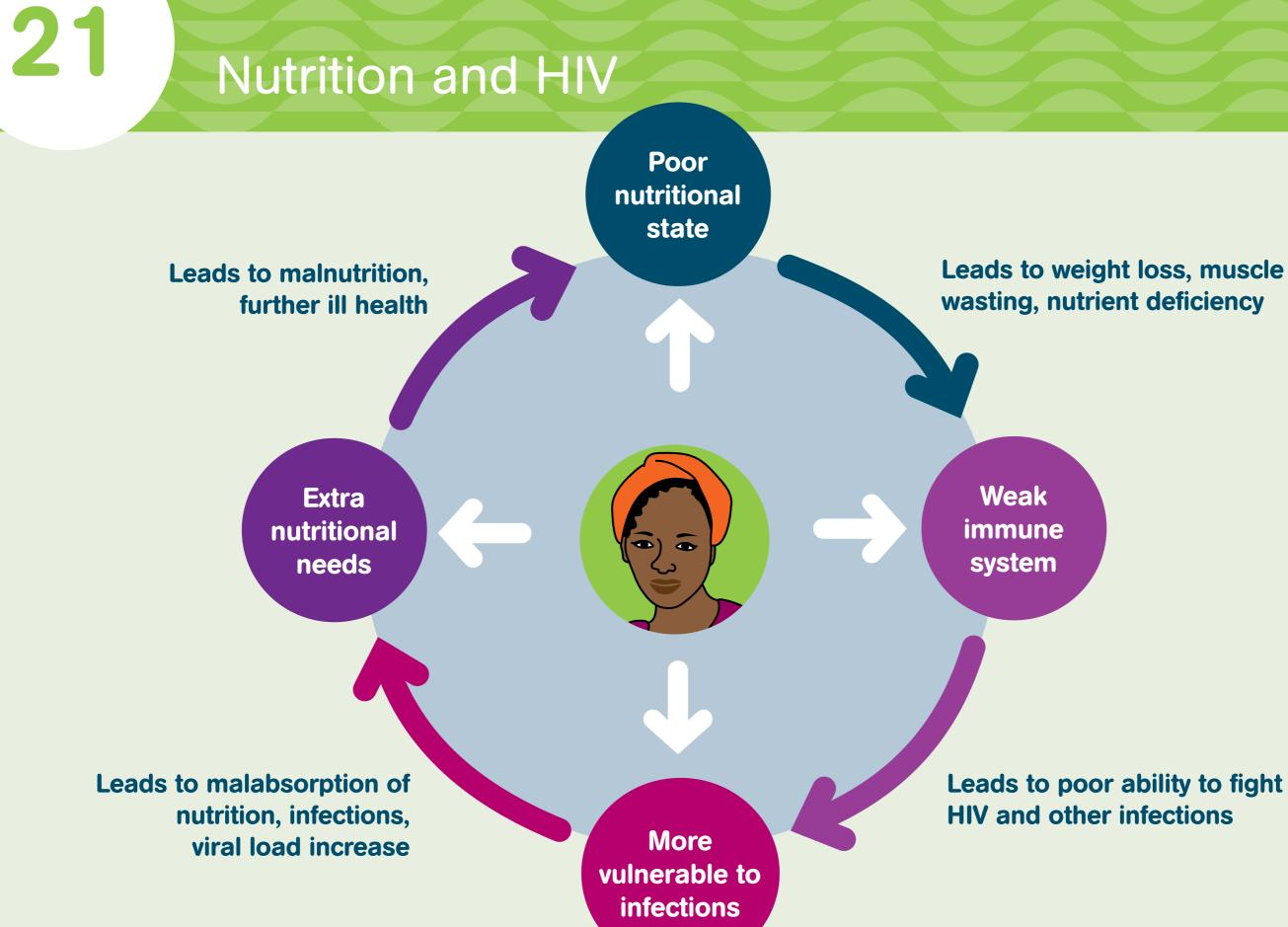






Do not stop taking your ARVs without consulting your healthcare

Module 10: Your health and nutrition





Module 10: Your health and nutrition

Taking care of yourself

Try to avoid:

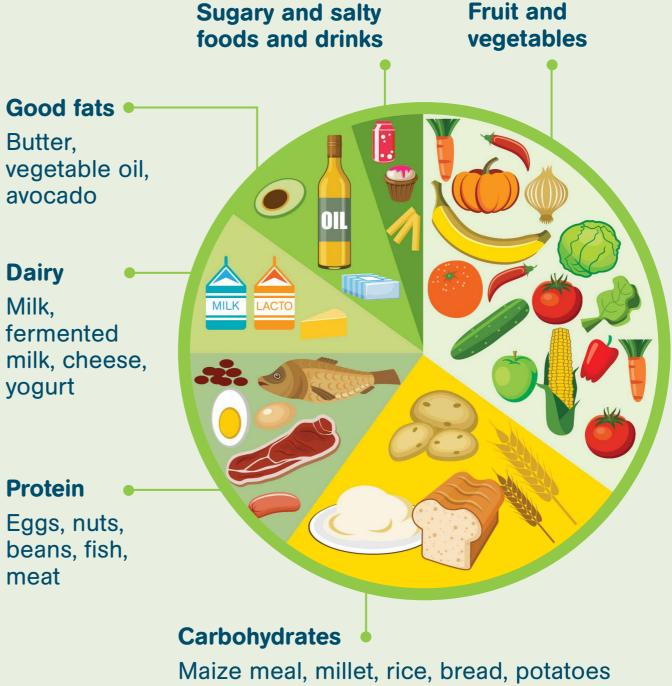
22

- Smoking, alcohol and any illegal drugs
- Excessive stress and anxiety
- Being exposed to violence

Remember:

- Take plenty of exercise
- Get enough rest
- Drink lots of water (especially when breastfeeding)
- You do not have to eat for two. Just eat a good variety of foods with an extra snack a day.

Balanced diet





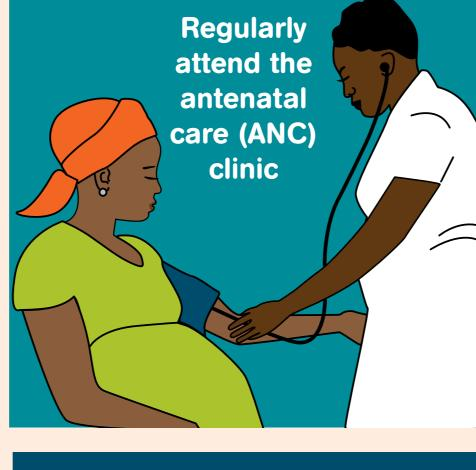
Fruit and

Module 11: Labour and delivery

23

Be prepared for the birth





Take your ARVs with you







Plan how you will get to the clinic

Give birth in a health facility

24

3,5

The three stages of labour

From the beginning of labour pains until the cervix is fully open



Pushing and delivering your baby

Delivering the placenta

3



2

Up to 30 minutes









Module 11: Labour and delivery

Why postnatal care matters

For you

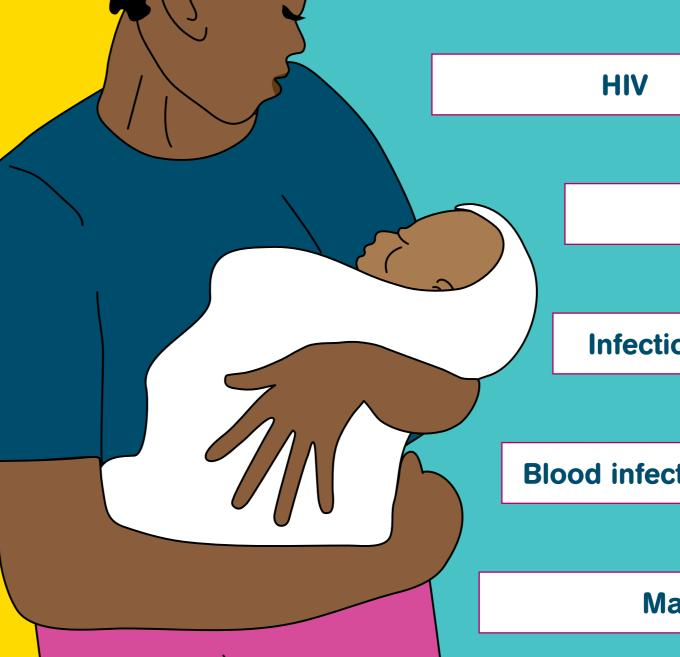
Postnatal depression

High temperature

25

Mastitis and other problems with your breasts

Pains in the uterus, chest



Malnutrition

Blood infections, chest infections

Infections of the cord stump

Jaundice






Module 12: Nutrition for your baby

26

Reasons to breastfeed



Breastmilk is the best food for your baby, it ...

- has all the food and drink your baby needs
- is easy to digest
- helps your baby grow
- contains antibodies to protect against infections and diseases

If you are adherent to ART the risk of passing on HIV through breastfeeding is very low



Module 12: Nutrition for your baby

Infant feeding

27





Continue breastfeeding until at least 12 months, you may wish to continue until 24 months or longer before you stop breastfeeding altogether

